

PUMP







The Manual for Operating and Maintenance

GPD series Single-phase pipeline screened electric pump



Anhui Shinhoo Canned Motor Pump Co., Ltd.

Add:No.780, Ming Chuan Road, High-Tech Zone ,Hefei, Anhui, P.R China

Our company have the finally right for the instruction of explanation and amendment



Adopt ecotypic paper to print



GPD series Single-phase pipeline screened electric pump

Content

1.Conditions of operation 4	
2. Points for installation 6	
3. Maintenance and repair 9	
4.Customer feedback 1	1
5.Guarantee card 1	
6.Encasement bill 1	4
7.Certificate of quality1	5

The GPD-S type The GPD type

3

Single-phase pipeline screened electric pump



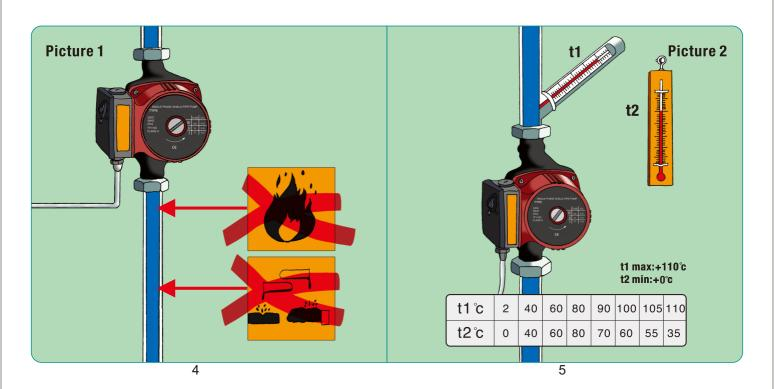


🛕 The Manual for Operating and Maintenance

1. Conditions of operation

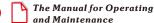
 Bearing of pump is lubricated with water, running without water can't exceed 10 seconds. Shown as Picture 1.

The temperature of environment must be lower than that of media. Shown as Picture 2



Single-phase pipeline screened electric pump

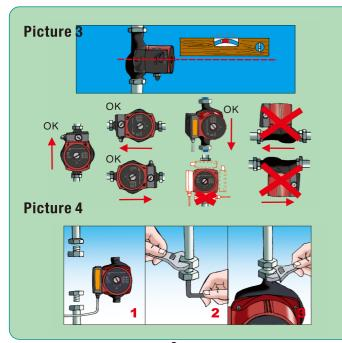


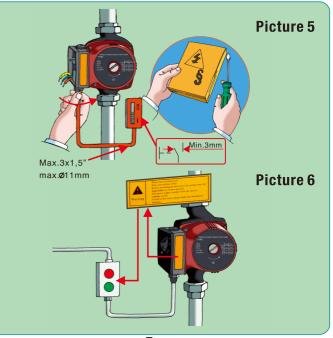


2. Points for installation

- Pump must be horizontally installed. Shown as Picture 3.
- Pump must be installed according to following procedures shown as Picture 4.

- Beware to use electricity, invite technician to install the pump according to electricity using regulations if necessary. Shown as Picture 5.
- Please read the warnings carefully before installation. Shown as Picture 6.





Single-phase pipeline screened electric pump

 After installed, pump must be deflated before working for the first time. Shown as Picture 7.

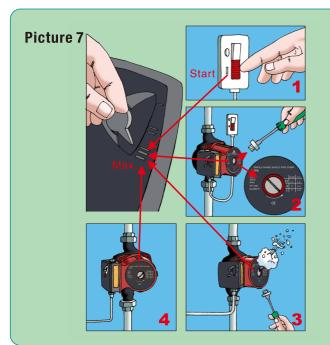


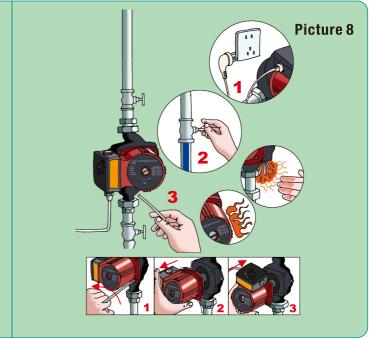


The Manual for Operating and Maintenance

3. Maintenance and repair

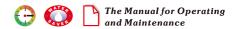
 Attention: If damaged, the power cord must be exchanged by factory or akin technician in order to avoid danger.
 The maintenance procedures are shown in Picture 8.





8

Single-phase pipeline screened electric pump



Common troubles diagnostic list.

Common troubles	Causes of troubles	The measures of eliminating troubles
	Power supply is not well connected.	Check the fuse or the connection of electricity that possibly loose.
	Electric capacitor is damaged.	Exchange a new electric capacitor.
Pump can't be started up	Bearing blocked the pump's running.	Make it run in a high speed in short time or loosen the rator with a screwdriver at the end of shaft.
	There is impurity in pump.	Disconnect pump to clean.
There is noise	The pump flow is made too high.	Adapt to a lower speed
in the system.	There is gas in the pump.	Release the gas up.
	There is gas in the pump.	Release the gas up.
There is noise in the pump.	The inlet hydraulic pressure is too low.	Increase hydraulic pressure of inlet or check gas volume in the enlarged slot.

Customer feedback

10 11

GPD series Single-phase pipeline screened electric pump





The Manual for Operating

GUARANTEE CARD

Single-phase Pipeline Shield Electric Pump

Type of the pump		Invoice No.	
The leaving No.		Purchase Date	
Dealer	This card is valid with dealer's stamp		
User Name			
Address			
Zip Code			

Welcome to use our products. We will provide you with high quality services.

User Guarantee Regulations

- If water pump fails, contact the original purchase shop or local dealer with purchase invoice and guarantee card to solve the problem;
- Guarantee period: 1 year;
- Production batch number MD type of water pump to be repaired must be consistent with records on guarantee card and invoice, otherwise, guaranteed repair will not be provided.

The following conditions are not within guaranteed free repair range

- Damages caused by normal wear and man-made or various natural hazards;
- Unauthorized retrofit, dismantlement and repair by user;
- Damages caused by incorrect installation or application.

Repair record

Date	Failure description	Damaged parts	Remarks	Repaired by

GPD series Single-phase pipeline screened electric pump



		0 = 1	4 - 1 -	
\vdash	J (* A	. >: ⊢ n	M = N	ΓBILL

Case No._____ Packing Date_____

Name	Quantity	Name	Quantity
☐ Shield Pump	1	Guarantee Card	1
☐ Manual	1	☐ Joint	2
Certificate of quality	1	Seal Ring	2

☑:Means no such accessory

Type of the Checker 004 Shield Pump

CERTIFICATE OF QUALITY

The product Name	
Туре	
Checker	
Leaving Date	

The product is eligible to agree to leave factory by a

test according toQ/DY04 Standard